DELIVERY FEES

First 3 items \$ 90 4th item and thereafter \$ 30 / item Mattress Haul Away \$ 25 / piece

DELIVERY AREA

Most products in this leaflet can be delivered to limited areas in California. We apologize for any inconveniences. Please ask our staff for more details.

REGARDING LARGE PACKAGE (FOR BED FRAME AND MATTRESS)

Please check the EXAMPLE OF LARGE PACKAGE SIZE to see if the package can go through places such as hallways, stairways, and doorways, before purchasing the item. Please check the beams, lighting fixtures on the ceiling and other furniture in places where the item will be brought through. Our store still charges for the delivery fee in the event that package doesn't go through the passage and the item is returned to the store.

EXAMPLE OF LARGE PACKAGE SIZE

POCKET COIL MATTRESS WITH LEGS SINGLE SIZE 39.4" w x 78.3" d x 12.2"h POCKET COIL MATTRESS WITH LEGS DOUBLE SIZE 55.9"w x 78.3"d x 12.2"h POCKET COIL SPRING MATTRESS DOUBLE SIZE 63.4"w x 77.2"d x 7.9"h

RETURN / EXCHANGE POLICY

- Merchandise may be returned or exchanged at the store where it was purchased within 30 days of purchase with a receipt.
- The returned merchandise must be in new and unused condition, and in the original packaging. No returns, refunds, exchanges, or credits will be issued without a receipt. Refunds will be issued in the original tender for the price paid. For purchase by traveler's check, cash back will be given.
- Non-returnable merchandise include but are not limited to the following: Personal care/use, table/kitchenware, health and beauty, bedding and underwear,
- Return/Exchange merchandise must be in the original condition with the original package and tags.
- Clothing that is unworn with tags and receipt can be returned and exchanged.
- MUJI reserves the right to deny any return/exchange based on the condition of the merchandise.
- Shipping charges are not refunded.
- No RETURNS on sale items.

STORE

MUJI SOMA

540 9th Street San Francisco, CA 94103 tel: 415.694.5981

MUJI SAN JOSE

170 S. Market Street, Suite 120 San Jose, CA 95113 tel: 408.200.7818

MUJI HOLLYWOOD

7021 Hollywood Boulevard Los Angeles, CA 90028 tel: 323.785.2013

MUJI SANTA MONICA

2936 Main Street Santa Monica, CA 90405 tel: 310.566.8345

www.muji.com/us


850 Stanford Shopping Center

MUJI STANFORD

Palo Alto, CA 94304

tel: 650.433.3256

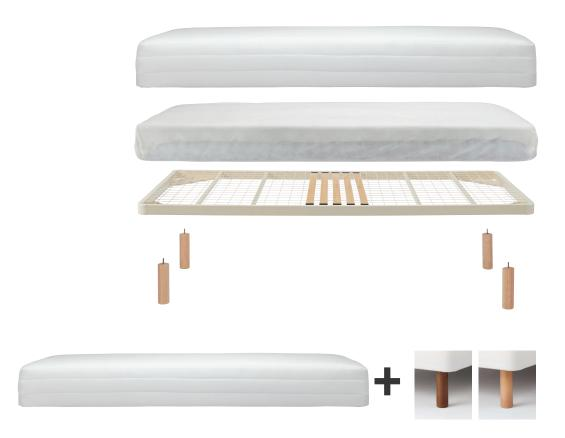
© 2015 MUJI U.S.A. LIMITED All Rights Reserved All product and price information may be subject to change. Any dimensions quoted are for guidance only. Prices and product details should be checked at one of our USA stores before making or requesting any purchases. All products are subject to availability. V13 082015



Furniture Catalog



POCKET COIL MATTRESS WITH LEGS



POCKET COIL MATTRESS WITHOUT LEGS

SINGLE SIZE 38.6" w x 78.0" d x 10.2" h / 88.2 lbs. DOUBLE SIZE 55.1"w x 78.0"d x 10.2"h / 122.4 lbs. \$ 750.00

\$ 550.00

JAN# SINGLE: 37051324 / DOUBLE: 37051348

- * Mattress and legs are sold separately.
- * Ventilate the mattress as needed to avoid the growth of mold.
- * Please check the box size of this item to make sure that the package will fit through stairwells and doorways.

MATTRESS LEGS (4Ppcs/set)

BROWN / NATURAL 4.8"h 7.9"h \$ 26.50 \$ 26.50

JAN# BROWN 4.8"H: 47462210, 7.9"H: 47462227 4.8"H: 47462197, 7.9"H: 47462203

Updated!

The mattress of POCKET COIL MATTRESS WITH LEGS has been updated from wooden frames to strong and long lasting steel frames, and you can now enjoy added comfort from wooden springs.

PULP BOARD BOX JOINT PARTS FOR 2-SIDE (#1,2) and MULTI RACK (#4)



JAN# 18960941 \$ 3.95

2pcs/set





11. PULP BOARD BOX WITH CASTER

Size: 17.4"w (incl. handle) x 11.4"d x 31"h (Horizontal) Size: 29.9"w (incl. handle) x 11.4"d x 25.2"h (Vertical)

Maximum carrying capacity per shelf is 30 lbs.Total carrying capacity of unit is 44 lbs.

JAN# 61789712 \$89.95



CARDBOARD BOX 1DRAWER

Size: 13.4"w x 10.6"d x 13.4"h Modulated to be used with PULP BOARD BOX A4 2-SIDE.

> JAN# 76370888 \$ 12.50



Size: 13.4"w x 10.6"d x 13.4"h Modulated to be used with PULP BOARD BOX A4 2-SIDE.

> JAN# 76249276 \$ 23.50





PULP BOARD BOXES







PULP BOARD BOX A4 2-SIDE 5ROW

Size : 14.8" w x 11.4" d x 70.9" h Maximum carrying capacity per shelf is 33 lbs. Total carrying capacity of unit is 88 lbs. $_{JAN\#}$ 47549201

\$61.25

PULP BOARD BOX SLIM 4ROW

Size : $9.8\text{"w} \times 11.4\text{"d} \times 56.7\text{"h}$ Maximum carrying capacity per shelf is 30 lbs. Total carrying capacity of unit is 77 lbs. JAN# 18511358

\$48.50

PULP BOARD BOX A4 2-SIDE 2ROW

Size: 14.8"w x 11.4"d x 28.7"h

Maximum carrying capacity per shelf is 33 lbs.

Total carrying capacity of unit is 44 lbs.

JAN# 47549188

\$ 29.25

PULP BOARD BOX MULTI RACK

Size: 14.5"w x 6.9"d x 42.9"h Maximum carrying capacity per shelf is 17.6 lbs. Total carrying capacity of unit is 55 lbs.

\$ 51.25

PULP BOARD BOX SLIM 5ROW

Size: 9.8"w x 11.4"d x 70.9"h Maximum carrying capacity per shelf is 33 lbs. Total carrying capacity of unit is 88 lbs.

JAN# 18121717 **\$58.50**

5.
PULP BOARD BOX A4 2-SIDE 3ROW

Size: 14.5"w x 11.4"d x 42.9"h

Maximum carrying capacity per shelf is 30 lbs.

Total carrying capacity of unit is 55 lbs.

JAN# 47549195 \$ **39.25**

PULP BOARD BOX SLIM 2ROW

Size: 9.8"w x 11.4"d x 28.7"h

Maximum carrying capacity per shelf is 33 lbs.

Total carrying capacity of unit is 44 lbs.

10.

PULP BOARD BOX FREE RACK

Size : 9.8"w x 11.4"d x 42.9"h Maximum carrying capacity per shelf is 17.6 lbs. Total carrying capacity of unit is 55 lbs. JAN# 18121731

44.95 \$ 44.95

\$ 28.50

PULP BOARD BOX A4 2-SIDE 4ROW

Size: 14.5"w x 11.4"d x 56.7"h

Maximum carrying capacity per shelf is 30 lbs.

Total carrying capacity of unit is 77 lbs.

JAN# 18511341

\$51.25

PULP BOARD BOX SLIM 3ROW

Size: 9.8"w x 11.4"d x 42.9"h Maximum carrying capacity per shelf is 30 lbs. Total carrying capacity of unit is 55 lbs.

JAN# 18121700 **\$ 38.50**



BED FRAMES / MATTRESS



DISPLAY EXAMPLE: Mattress and Underneath storage drawers are sold separately

ASH BED

 SINGLE SIZE
 41.2" w x 83.0" d x 32.8" h
 \$390.00

 DOUBLE SIZE
 58.4" w x 83.0" d x 32.8" h
 \$490.00

 QUEEN SIZE
 65.4" w x 83.0" d x 32.8" h
 \$590.00

* Not intended for children under 10 years of age or individuals who require special physical care and/or assistance.

JAN# SINGLE: 15901241 DOUBLE: 15901258 QUEEN: 15901265










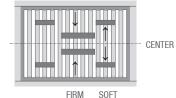
^{*} Please check the box size of this item to make sure that the package will fit through stairwells and doorways. (See back of this page for more information.)

BED FRAMES / MATTRESS



DISPLAY EXAMPLE: Bed Frame, Mattress, Headboard and Underbed storage drawers are sold separately





WOODEN BED FRAME - NATURAL ASH

SINGLE	40.6"w x 79.5"d x 10"h	\$390.0
DOUBLE	57.8"w x 79.5"d x 10"h	\$490.0
QUEEN	67.4"w x 79.5"d x 10"h	\$640.0
* OUFFN 9	size hed frame is a set of two	33 7"w 79 5"d x 10"h frames

* QUEEN size bed frame is a set of two 33.7" w 79.5"d x 10"h frames JAN# BED FRAME SINGLE: 15901289 / DOUBLE: 15901296 / QUEEN: 15901272





JAN# STORAGE 15901302

POCKET COIL SPRING MATTRESS

SINGLE SIZE	38.2"w×76.8"d×7.0"h / 59.3 lbs.	\$ 487.50
DOUBLE SIZE	55.1"w×76.8"d×7.0"h / 82.7 lbs.	\$ 687.50
QUEEN SIZE	63.0"w×76.8"d×7.0"h / 87.9 lbs.	\$ 857.50

Mattress with soft texture for comfort and hard coils in places where extra support is needed. Rotate and flip as needed to keep the mattress in even shape. Ventilate the mattress as needed to avoid the growth of mold.

HEADBOARD

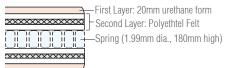
)	SINGLE	40.6"w x 3.1"d x 20.9"h	\$120.00
)	DOUBLE	57.8"w x 3.1"d x 20.9"h	\$140.00
	QUEEN	67.4"w x 3.1"d x 20.9"h	\$180.00

- * QUEEN size headboard is a set of two 33.7" w x 3.1" d x 20.9"h boards. $_{\rm JAN\#\,HEADBOARD\,\,SINGLE:\,15901531/\,DOUBLE:\,15901524/\,QUEEN:\,15901548}$
- * Bed frames are designed for MUJI mattresses (76.8"d); dimensions differ from US standard sizing.
- * Frame, headboard and underbed storage sold SEPARATELY
- * Bed legs can be removed for frame to be set directly on the floor. Use designated felt stoppers.
- * Headboard cannot be attached if frame is used on the floor without legs.
- *Adjust the wood spring straps inward or outward to adjust the softness/firmness of the mattress.



Individual coils are put together as one mattress. It is designed to support the body by each spring rather than the entire mattress.

- Soft and stable (springs do not shake much compared to a regular spring mattress).
- Body weight is supported by individual spring by point.





STACKING SHELF 5 ROW WIDE

Size: 32.06"w x 11.2"d x 78.7"h

OAK \$ 420.75 WALNUT \$ 470.75

OAK 8340057/ WALNUT 8340026

ADDITIONAL SHELF 5 ROW WIDE

Size: 31.3"w x 11.2"d x 78.7"h

OAK	\$ 390.75
WALNUT	\$ 429.75

OAK 8482887 / WALNUT 8482870

STACKING SHELF 3 ROW WIDE

Size: 32.06"w x 11.2"d x 47.5"h

OAK \$320.75 WALNUT \$340.75

OAK 8340040 / WALNUT 8340019

ADDITIONAL SHELF 5 ROW WIDE

Size: 31.3"w x 11.2"d x 47.5"h

OAK \$ 290.75 Walnut \$ 320.75

OAK 8482863 / WALNUT 8482856

STACKING SHELF 2 ROW WIDE

Size: 32.06"w x 11.2"d x 32"h

OAK \$ 250.75 WALNUT \$ 270.75

\$ 59.95

\$ 19.95

\$ 19.95

OAK 8340033 / WALNUT 8340002

ADDITIONAL SHELF 2 ROW WIDE

Total max. load = Max. load/per unit x number of units \div 2

Size: 31.3"w x 11.2"d x 32"h

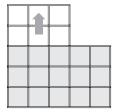
OAK \$ 230.75 WALNUT \$ 274.75

OAK 8482849 / WALNUT 8482832

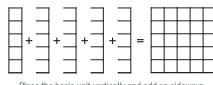
The formula for calculating the max. load

when units are connected:

■ COMBINATION EXAMPLES



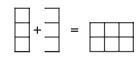
■ 5 row-basic unit x 1 + 5-row add-on unit x 4



Place the basic unit vertically and add on sideways Max, load; total 330 lbs = 132 lbs x 5 units \div 2



■ 3 row-basic unit x 1 + 3-row add-on unit x 1



Place the basic unit horizontally and add up upward.

Max. load: total 88 lbs = 88 lbs x 2 units ÷ 2

STACKING SHELF



These open cube shelves can be used as storage, book shelves, and







STACKING SHELF 5 ROW

Size: 16.5"w x 11.2"d x 78.7"h

OAK \$ 310.25 WALNUT \$ 320.25

OAK 18121335 / WALNUT 18218615

ADDITIONAL SHELF 5 ROW

Size: 15.7"w x 11.2"d x 78.7"h

OAK \$ 259.25 WALNUT \$ 289.75

OAK 18121373 / WALNUT 18218646

STACKING SHELF 3 ROW

Size: 16.5"w x 11.2"d x 47.5"h

OAK \$ 239.95 WALNUT \$ 259.25

OAK 18121328 / WALNUT 18218608

ADDITIONAL SHELF 3 ROW

Size: 15.7"w x 11.2"d x 47.5"h

OAK \$ 219.95 **WALNUT** \$ 243.95

OAK 18121366 / WALNUT 18218639

STACKING SHELF 2 ROW

Size: 16.5"w x 11.2"d x 32"h

OAK \$ 189.95 WALNUT \$ 213.50

OAK 18121311 / WALNUT 18218592

ADDITIONAL SHELF 2 ROW

Size: 15.7"w x 11.2"d x 32"h

OAK WALNUT \$ 198.25

OAK 18121359 / WALNUT 18218622









STACKING CHEST DRAWER - 2 TIERS

Size: 14.56"w x 11"d x 14.56"h

\$ 125.50 OAK WALNUT \$ 129.50

OAK 18708703 / WALNUT 18922222



STACKING CHEST DRAWER - 4 TIERS

Size: 14.56"w x 11"d x 14.56"h

OAK WALNUT OAK 18708710 / WALNUT 18922239



\$ 141.50 MUJI's storage boxes and baskets are made \$ 145.50 to fit in each shelf space.

BODY FIT CUSHION

21.65"w x 21.65"d x 14.96"h \$ 150.00 21.65"w x 21.65"d x 14.96"h \$ 40.00

Its squared off shape offers greater support by keeping cushioning where it's needed most. Microbead filling offers a high degree of softness and support. The small beads also resist crushing over time to offer durability. Removable and washable.

*Body Fit Cushion cover is SOLD SEPERATELY

JAN# BODY: 37244955 COVER: GRAY-BEIGE 37244962 / BROWN 37244979 ASH GRAY 37353763 / CORAL PINK 37353770 / NAVY 37353787



\$ 167.95

CABINETS / DRAWERS

PINE SHELVING UNITS



CABINET GLASS DOOR

31.5"w x 15.8"d x 32.7"h

Maximum carrying capacity per shelf is 22 lbs.
Total carrying capacity of unit is 66 lbs.

JAN# NATURAL 18121540 / BROWN 18121564 / OAK 15877812



CABINET GLASS DOOR - LARGE

\$ 475.50 47.2"w x 15.8"d x 32.7"h

Maximum carrying capacity per shelf is 22 lbs.
Total carrying capacity of unit is 66 lbs.

JAN# NATURAL 18121557 / BROWN 18121571 / OAK 15877836



PINEWOOD SHELVING UNIT

\$ 697.50

\$ 697.50

1. 61182308	WARDROBE	33.9"w x 19.7"d x 69.1"h	\$ 240.25
2. 61182285	LARGE	33.9"w x 15.5"d x 69.1"h	\$ 227.50
3. 61182292	MEDIUM	33.9"w x 16.2"d x 47.2"h	\$ 177.50
4. 61182278	SMALL	33.9"w x 16.2"d x 32.7"h	\$ 127.50



PINEWOOD SHELVING UNIT PARTS

61182322	2 SHELF BOARD	\$ 31.95
61182513	3 CROSS BAR	\$ 12.95
61182360) ADDITIONAL FRAME LARGE	\$ 48.25
61182377	7 ADDITIONAL FRAME MEDIUM	\$ 38.25
61182353	3 ADDITIONAL FRAME SMALL	\$ 28.25



ASH CABINET WOOD DOOR

31.5"w x 15.7"d x 32.7"h Maximum carrying capacity per shelf is 22lbs.

JAN# NATURAL 18708611 / BROWN 18708635





ASH CABINET WOOD DOOR - LARGE

\$ 475.50 47.2"w x 15.7"d x 32.7"h

Maximum carrying capacity per shelf is 22lbs.

JAN# NATURAL 18708628 / BROWN 18708642





STEEL SHELVING UNITS




SUS STAINLESS SHELVING UNIT

1. 61179063	LARGE	33.9"w x 16.2"d x 69.1"h	\$ 525.95
2. 61179070	MEDIUM	33.9"w x 16.2"d x 47.2"h	\$ 425.95
3. 61179087	SMALL	33.9"w x 16.2"d x 32.7"h	\$ 325.95



SUS STAINLESS ASH SHELVING UNIT

	Original	30% Off
33.9"w x 16.1"d x 69.1"h	\$ 525.95	\$ 368.17
1 33.9"w x 16.1"d x 47.2"h	\$ 425.95	\$ 298.17
33.9"w x 16.1"d x 32.7"h	\$ 325.95	\$ 228.17
	<i>M</i> 33.9"w x 16.1"d x 47.2"h	33.9"w x 16.1"d x 69.1"h \$525.95 133.9"w x 16.1"d x 47.2"h \$425.95 33.9"w x 16.1"d x 32.7"h \$325.95



SUS STEEL SHELVING UNIT - GRAY

1. 61179353	LARGE	33.9"w x 16.2"d x 69.1"h	\$ 179.00
2. 61179407	MEDIUM	33.9"w x 16.2"d x 47.2"h	\$ 177.95
3.61179414	SMALL	33.9"w x 16.2"d x 32.7"h	\$ 157.95

Maximum carrying capacity:
LARGE up to 220 lbs. / MEDIUM up to 165 lbs. / SMALL up to 110 lbs.

* Each Shelf board: 66 lbs.



SUS STAINLESS SHELVING UNIT PARTS

61179155	SHELF BOARD	\$ 69.95
61179292	WIRE BASKET	\$ 64.95
61179261	CROSS BAR	\$ 19.95
61179223	ADDITIONAL FRAME LARGE	\$ 92.95
61179230	ADDITIONAL FRAME MEDIUM	\$ 69.95
61179247	ADDITIONAL FRAME SMALL	\$ 54.95





SUS STAINLESS ASH SHELVING UNIT PARTS

61179186 SHELF BOARD	\$ 69.95
61179292 WIRE BASKET	\$ 64.95
61179797 WARDROBE BAR	\$ 28.95
61179261 CROSS BAR	\$ 19.95
61179223 ADDITIONAL FRAME LARGE	\$ 92.95
61179230 ADDITIONAL FRAME MEDIUM	\$ 69.95
61179247 ADDITIONAL FRAME SMALL	\$ 54.95



SUS STEEL SHELVING UNIT PARTS

000 011	ooo oteee otteetiita otti i /iiito				
61179551	SHELF BOARD	\$ 39.95			
61179735	WIRE BASKET	\$ 39.95			
61179711	CANVAS BASKET	\$ 44.95			
61179667	CROSS BAR	\$ 9.50			
61179629	ADD FRAME LARGE	\$ 49.95			
61179636	ADDITIONAL FRAME MEDIUM	\$ 34.95			
61179643	ADDITIONAL FRAME SMALL	\$ 24.95			



ASH CHEST 4-DRAWER

15.7"w x 15.7"d x 32.7"h

Maximum carrying capacity per drawer is 11lbs.
Total carrying capacity of unit is 66 lbs.

JAN# NATURAL 18121489 / BROWN 18121496 / OAK 15877850



CHEST 4-DRAWER - LARGE

\$ 395.50

31.5"w x 15.8"d x 32.7"h

Maximum carrying capacity per drawer is 11lbs.
Total carrying capacity of unit is 66 lbs.

JAN# OAK 15874859/ BROWN ASH 18121519



PINEWOOD 4-DRAWER

32.7"w×15.4"d×32.7"h \$ 289.95

Made from pinewood. With beautiful grain and natural warm texture.

JAN# 15086504



\$ 445.50

CHAIRS / SOFAS





BEECH FOLDING CHAIR PLATE SEAT

18.1"w x 20.5"d x 31.9"h

* Do not stand on chair.

* This item can be delivered, we will charge general delivery fee. JAN# 37167117



\$ 79.75





BEECH WOOD FOLDING CHAIR

18.1"w x 20.5"d x 31.9"h

Foldable.

* Do not stand on chair.

* This item can be delivered, we will charge general delivery fee.



RESIN STEEL CHAIR

18.9"w x 19.7"d x 32.3"h

\$121.50

\$ 79.75

Available in Light-gray and Black Polypropylene resin seat with convenient stack and store function. Light weight with strong steel frame.

* Do not stand on chair.

* This item cannot be delivered.

JAN# Dark Grey 15382309 / Light Grey 15382316



FLOOR CHAIR

LARGE 22.4"w x 40.2"d x 3.9"h SMALL 18.1"w x 33.9"d x 3.9"h \$65.00 \$50.00

Floor chair designed to be used with cover. 6 reclining settings. Cover can be machine washed.

*Floor Chair cover is SOLD SEPERATELY Available in Ecru (LARGE \$21.00 / SMALL \$17.50) Beige (LARGE \$39.00 / SMALL \$29.00)

Brown (LARGE \$39.00 / SMALL \$29.00)

JAN# CHAIR: LARGE 18481286 / SMALL 18481293

LARGE COVER: ECRU 76936954 / BEIGE 15999057 / BROWN 15999699 SMALL COVER: ECRU 76936961 / BEIGE 15999064 / BROWN 15999705



OAK TABLE - LARGE

15892402 70.8"w x 31.5"d x 28.3"h

\$ 790.00







TABLE 1

15892396 55.1"w x 31.5"d x 28.3"h WALNUT 61445434 55.1"w x 31.5"d x 28.3"h \$620.00 \$ 959.50







\$ 649.50



18921188 31.5" w x 31.5" d x 28.3" h 61445458 31.5"w x 31.5" d x 28.3" h WALNUT

\$ 899.50

15967452



SOLID WOOD FURNITURE



OAK BENCH S

15892365 17.7"w x 11.8"d x 17.3"h

\$ 129.50



OAK BENCH L

15892358 39.3"w x 11.8"d x 17.3"h

\$ 159.50



OAK TABLE BENCH

18921232 47.2"w x 14.8"d x 17.3"h

\$ 599.50





WALNUT TABLE BENCH

61445472 / 15967476 47.2"w x 14.8"d x 17.3"h

\$ 799.50





OAK DESK

61361901 43.3"w x 20.5"d x 27.6"h *Cabinet and desk sold separately.

\$555.50



OAK CABINET

61361925 14.8"w x 15.9"d x 23"h

\$300.50









HIGH BACK RECLINING SOFA - 2 SEATER

58.3" w x 39.3" / 47.2" d x 36.7" / 32.7" h

\$ 1100.00

A relaxing sofa that can be reclined in a comfortable angle to fit your body. The headrest can There are 6 reclining settings for both the seat and headrest. the cushions are made with urethane foam for a comfortable fit.

100% polyester cover. Only cushion covers may be dry-cleaned. *Base cover cannot be removed. Legs: ash wood / urethane resin varnish.

JAN # GREY BEIGE 15559220 / BROWN 15558476



WIDE ARM FEATHER POCKET COIL SOFA - 2.5 SEATER

74.8"w x 34.4"d x 29.5"h (with legs)

60.6"w x 22"d x 15.7"h (seat) / 7"w (arms)

Soft feather combined with pocket coil cushion creates a unparalleled. sink-in softness.

- * Sofa legs SOLD SEPARATELY.
 * Sofa covers SOLD SEPARATELY.

Available in Ecru(\$180.00), Beige(\$180.00), and Dark Brown(\$180.00),

JAN # SOFA: 15558421. COVER: ECRU 18018246 / BFIGF 18531899 / DARK BROWN 18531967





\$ 800.00

POCKET COIL

2.4"dia x 3.9"h, 4pcs \$ 20.00

JAN # NATURAL 47277029 BROWN 47277036







HIGH BACK RECLINING SOFA - 1 SEATER

29"w x 39.3" / 47.2"d x 36.7" / 32.7"h

\$ 680.00

100% polyester cover. Only cushion covers may be dry-cleaned. *Base cover cannot be removed. Legs: ash wood / urethane resin varnish.

JAN # GREY BEIGE 15558896 / BROWN 15558469



HIGH BACK RECLINING SOFA - OTTOMAN

27"w x 17"d x 15"h

\$ 250.00

100% polyester cover. Urethane foam cushion. Legs: ash wood / urethane resin varnish.

JAN # GREY BEIGE 15559237 / BROWN 15558483





BROWN



WIDE ARM FEATHER POCKET COIL SOFA - OTTOMAN

28.3"w x 21.4"d x 15.7"h (with legs)

\$ 280.00

This ottoman is large enough to be used as a compact 1 seater.

* Ottoman legs SOLD SEPARATELY.
* Ottoman covers SOLD SEPARATELY.
Available in Ecru(\$70.00), Beige(\$70.00), and Dark Brown(\$70.00).

JAN # OTTOMAN: 15558438, COVER: ECRU 15062454 / BEIGE 15062515 / DARK BROWN 15062522





HEADREST - 2.5 SEATER

\$ 120.00 Covers available in Beige(\$30.00), and

Dark Brown(\$30,00). JAN # HEADREST: 15558452, COVER: BEIGE

18780952 / DARK BROWN 18780945

* Feather used in cushion may have natural odor. To remove odor, press on the cushion to aearate and leave in a well ventilated area for 3~4 hours.
* Do not poke with needle. Some feathers may come out after a period of use, but a small amount will not affect the quality of the sofa.

SIDE FURNITURE



PINEWOOD MIRROR

14.2"w × 57.0"h JAN# 18122868 \$ 89.50



OAK COAT RACK

17.3"w x 13.0"d x 59.1"h **\$ 139.25**JAN# 15874873



BEECH COAT STAND

18.8" w x 16.5" d x 68.3" h **\$ 109.75**JAN# 61013107







PINEWOOD TABLE - FOLDING TYPE

 SMALL
 31.5"w x 19.7"d x 13.8"h
 \$ 62.75

 LARGE
 31.5"w x 19.7"d x 27.5"h
 \$ 82.25

With beautiful grain and natural warm texture. Table also folds, allowing you to store it away and save space.

JAN# Small 18499434

AN# Small 18499434 Large 18499441







STEEL SIDE TABLE

 \$ 279.95 \$ 279.95 \$ 279.95

DESKS



PINEWOOD DESK SET

NEW 39.4"w × 22.8"d × 27.5"h
Desk set comes with the cabinet.
Cabinet size : 13.4"w x 19.3"d x 23.0"h
Maximum carrying capacity Desk : 44 lbs.
Maximum carrying capacity Cabinet : 6.6 lbs.

\$ 376.00

\$ 167.25

\$ 208.75

JAN# 18511136

\$ 345.75



SYSTEM DESK · WHITE GREY

LEGS 28.35"h

DESK TOP 59"width x 23.6"length x 0.8"thickness

Desk top and legs can be sold separately.

JAN# LEGS 15914555 DESK TOP 61394541



STEEL CABINET

L.GRAY 15.4"w x 22.0"d x 24.6"h **\$ 259.75**

Cabinet can be used with STEEL UNIT SHELF \cdot DESK/GRAY

JAN# L.GRAY: 18121236





